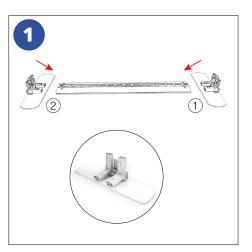
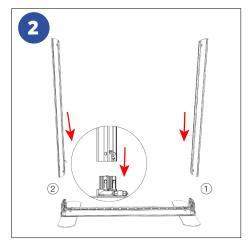
FABRILUX® Backlit Exhibition Counter LED Lightbox

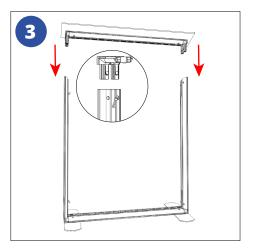
ASSEMBLY INSTRUCTIONS

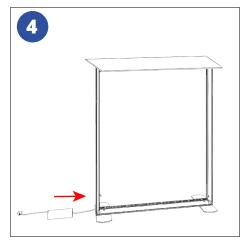
INSTRUCTIONS:

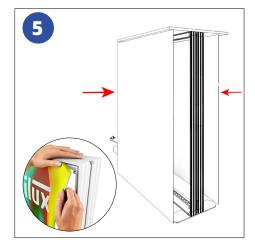
- 1) Connect the base feet and horizontal profile
- 2) Connect vertical profiles to base
- **3)** Add corner sections to the countertop and connect to uprights
- **4)** Connect the power supply via a hole in the bottom corner
- **5)** Attach your graphics and turn on the power















01733 511030 sales@xldisplays.co.uk